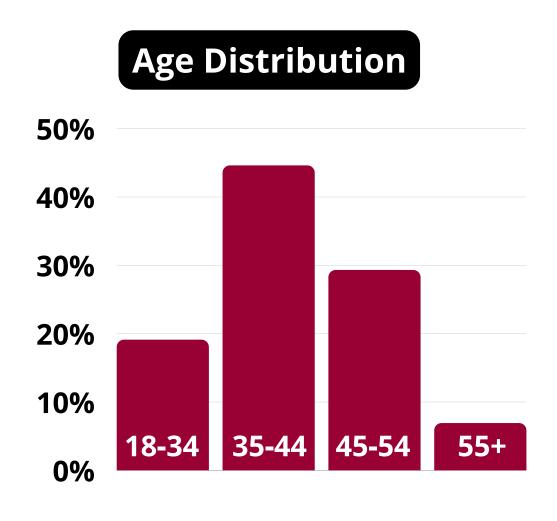
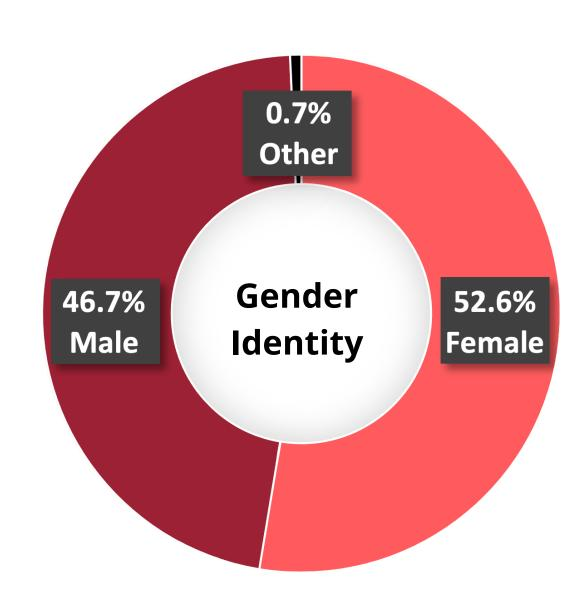
## Respondent Demographics (N=2093)




**54.4% of survey** respondents are part of **Generation X** (born between 1965-1979).

4.1% of respondents are Aboriginal or **Torres Strait Islander.** 



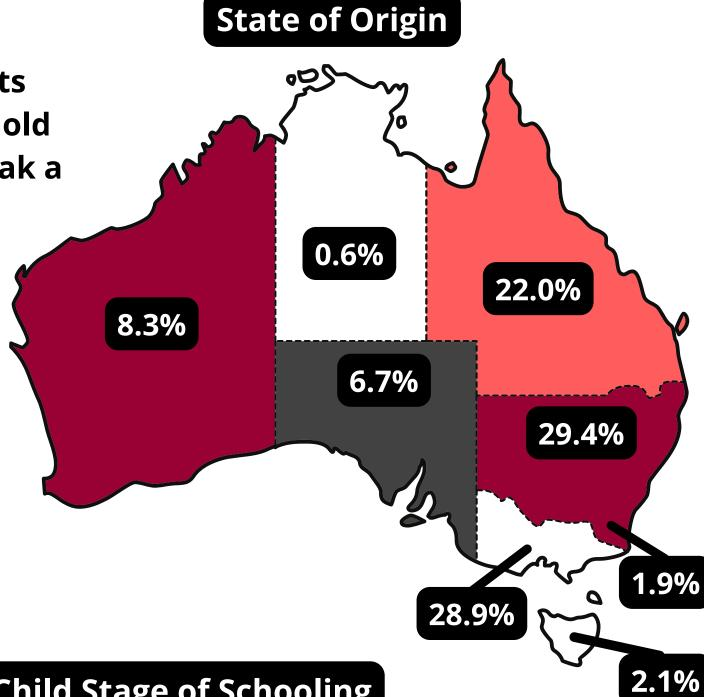


## **Highest Level of Education**



29.2% of parents live in a household where they speak a language other than English.



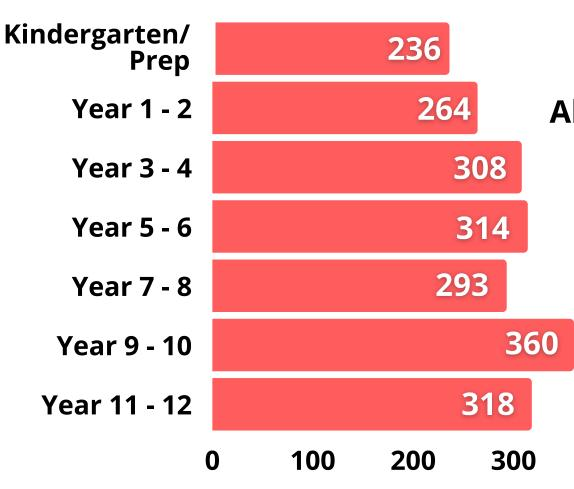


49.4% of survey respondents reported having 'no religion'. Christians made up 39.2% of respondents.



**35.0% of survey** respondents can be classified as being **Culturally and** Linguistically Diverse.

## **Oldest Child Stage of Schooling**



All stages of schooling were represented, with the highest number of parents having children in Year 9-10, representing 17.2% of parents.

Source: Jacqueline Ullman, Tania Ferfolja & Lucy Hobby (2022). Parents' perspectives on the inclusion of gender and sexuality diversity in K-12 schooling: results from an Australian national study, Sex Education. DOI: 10.1080/14681811.2021.1949975





